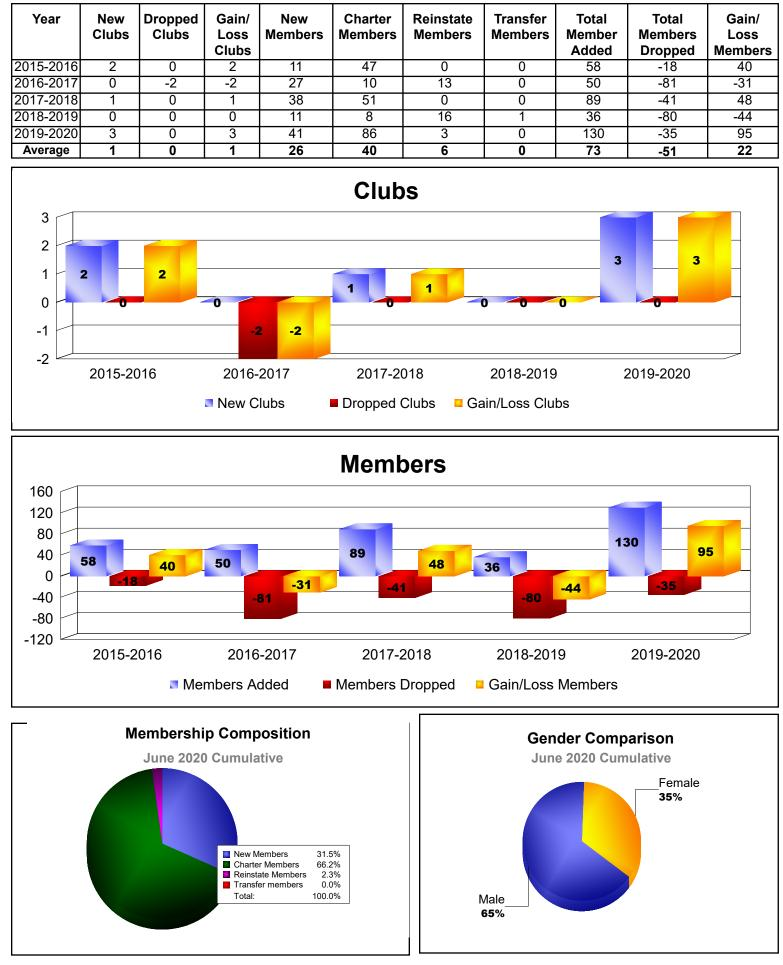
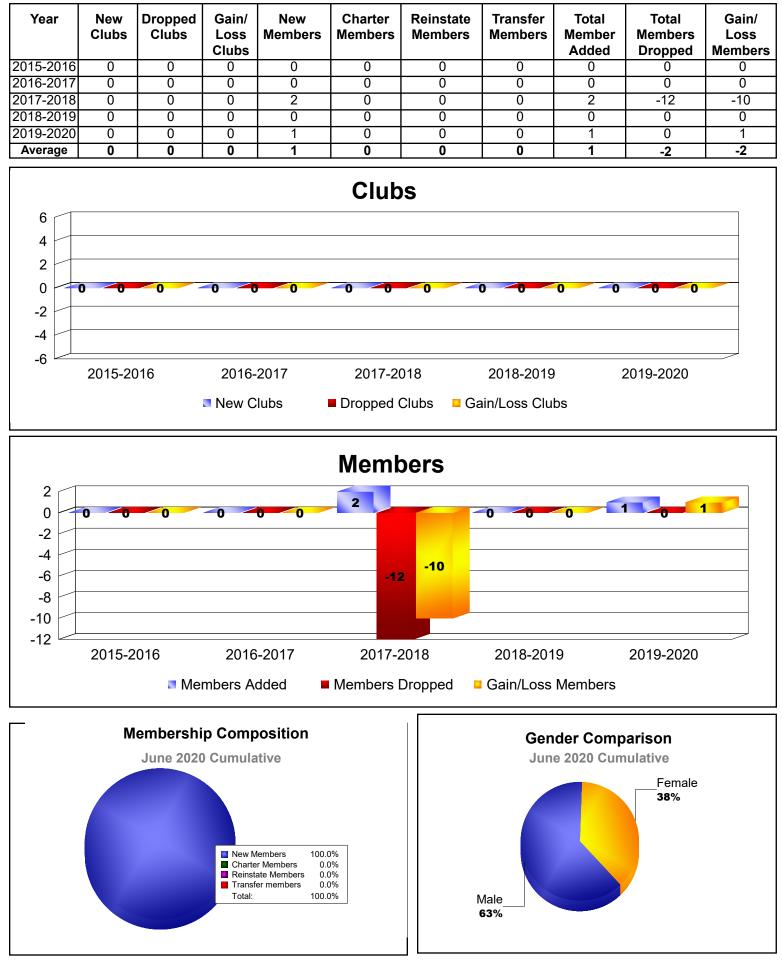
District 403 B1 ANGOLA

As of June 2020 Cumulative

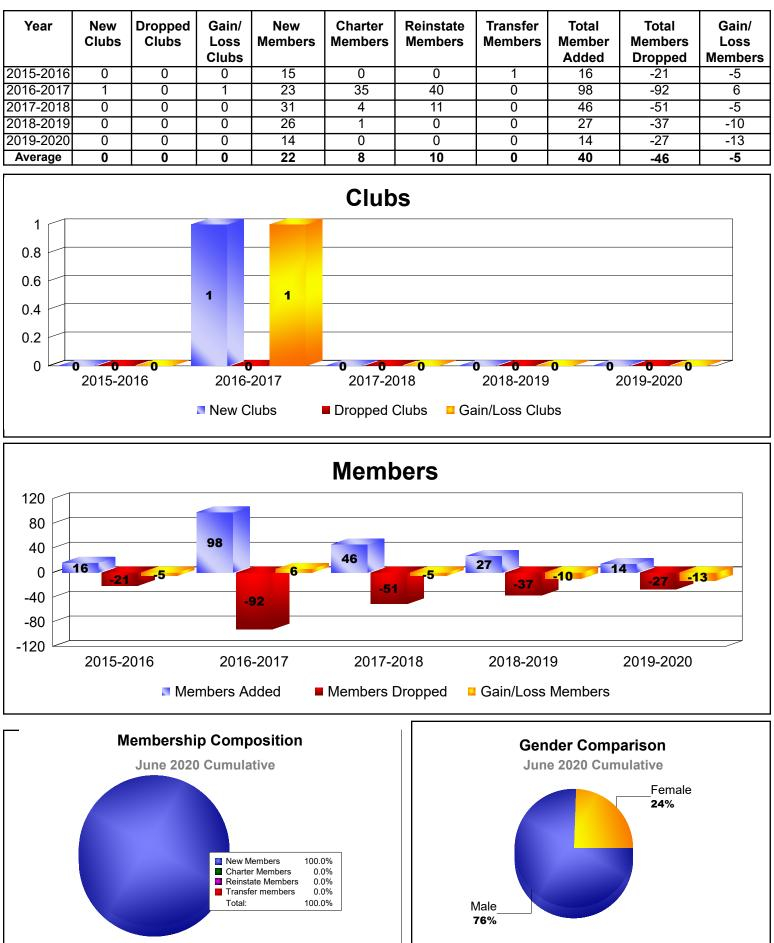


3:43:18AM

District 403 B1 CENTRAL AFRICAN REP

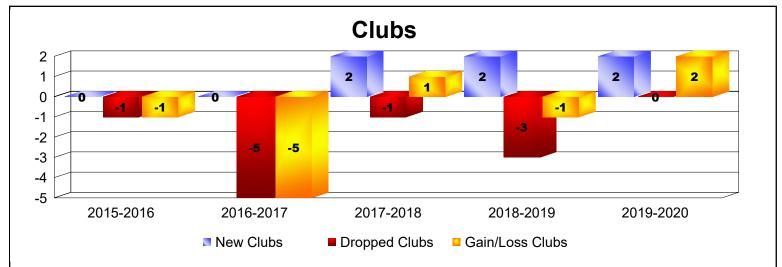


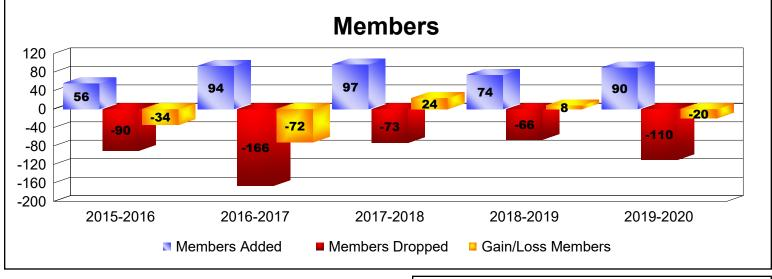
District 403 B1 GABON REPUBLIC

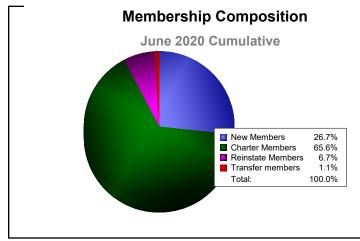


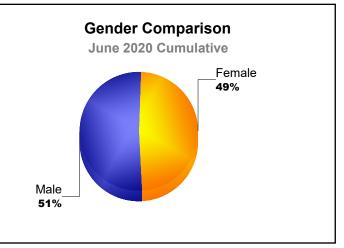
District 403 B1 REP OF CAMEROON

Year	New Clubs	Dropped Clubs	Gain/ Loss Clubs	New Members	Charter Members	Reinstate Members	Transfer Members	Total Member Added	Total Members Dropped	Gain/ Loss Members
2015-2016	0	-1	-1	38	7	11	0	56	-90	-34
2016-2017	0	-5	-5	68	3	22	1	94	-166	-72
2017-2018	2	-1	1	41	52	0	4	97	-73	24
2018-2019	2	-3	-1	28	45	1	0	74	-66	8
2019-2020	2	0	2	24	59	6	1	90	-110	-20
Average	1	-2	-1	40	33	8	1	82	-101	-19





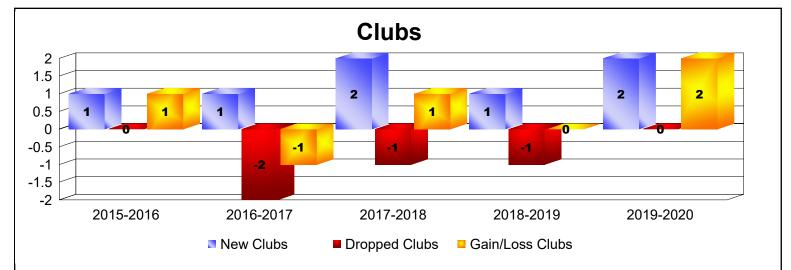


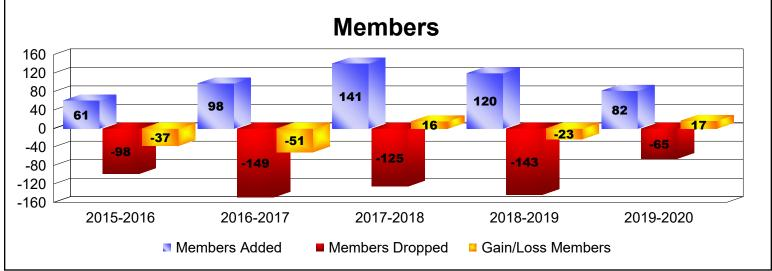


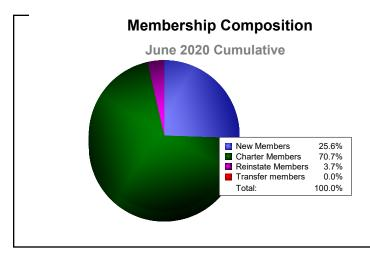
3:43:18AM

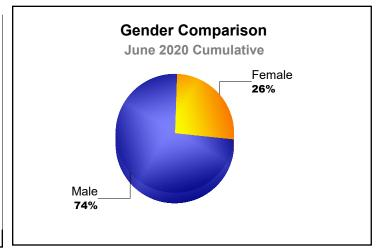
District 403 B1 REP OF CONGO

Year	New Clubs	Dropped Clubs	Gain/ Loss Clubs	New Members	Charter Members	Reinstate Members	Transfer Members	Total Member Added	Total Members Dropped	Gain/ Loss Members
2015-2016	1	0	1	34	24	1	2	61	-98	-37
2016-2017	1	-2	-1	33	29	35	1	98	-149	-51
2017-2018	2	-1	1	41	84	16	0	141	-125	16
2018-2019	1	-1	0	60	41	17	2	120	-143	-23
2019-2020	2	0	2	21	58	3	0	82	-65	17
Average	1	-1	1	38	47	14	1	100	-116	-16



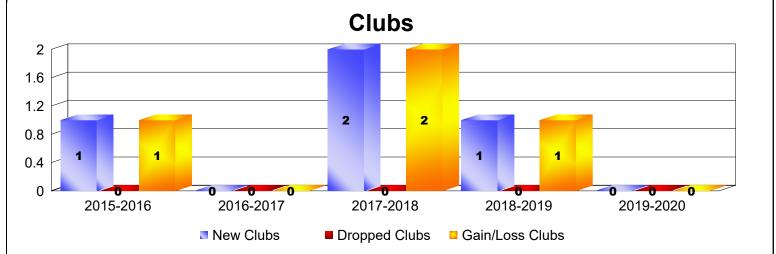


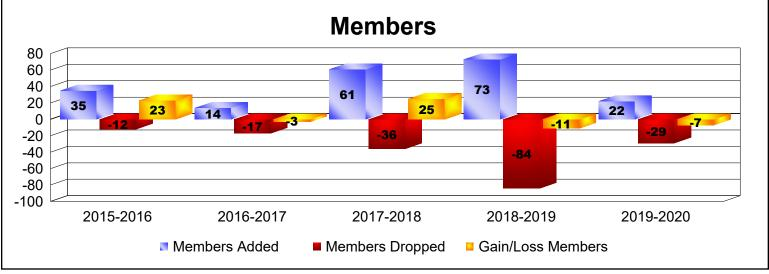


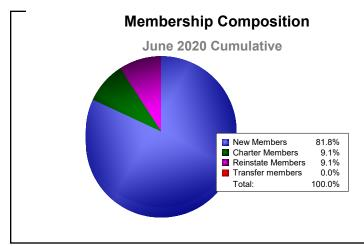


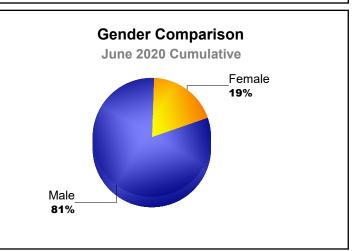
District 403 B1 REPUBLIC OF CHAD

Year	New Clubs	Dropped Clubs	Gain/ Loss Clubs	New Members	Charter Members	Reinstate Members	Transfer Members	Total Member Added	Total Members Dropped	Gain/ Loss Members
2015-2016	1	0	1	12	23	0	0	35	-12	23
2016-2017	0	0	0	14	0	0	0	14	-17	-3
2017-2018	2	0	2	17	42	1	1	61	-36	25
2018-2019	1	0	1	8	49	16	0	73	-84	-11
2019-2020	0	0	0	18	2	2	0	22	-29	-7
Average	1	0	1	14	23	4	0	41	-36	5





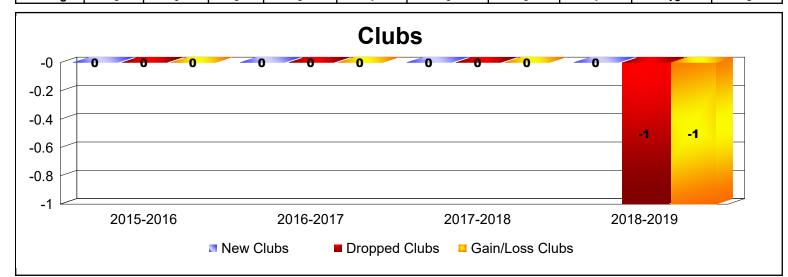




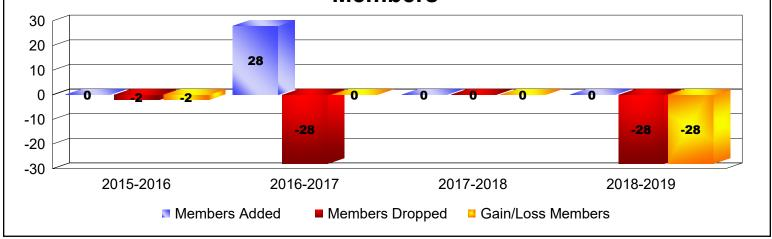
District 403 B1 SÃO TOMÉ AND PRÍNCIPE

As of June 2020 Cumulative

Year	New Clubs	Dropped Clubs	Gain/ Loss Clubs	New Members	Charter Members	Reinstate Members	Transfer Members	Total Member Added	Total Members Dropped	Gain/ Loss Members
2015-2016	0	0	0	0	0	0	0	0	-2	-2
2016-2017	0	0	0	0	28	0	0	28	-28	0
2017-2018	0	0	0	0	0	0	0	0	0	0
2018-2019	0	-1	-1	0	0	0	0	0	-28	-28
Average	0	0	0	0	7	0	0	7	-15	-8



Members



 Membership Composition
 Gender Comparison

 June 2020 Cumulative
 June 2020 Cumulative

 • New Members 0.0% • Charter Members 0.0% • Transfer members 0.0% • Total: 100.0%

 • Offender Comparison June 2020 Cumulative